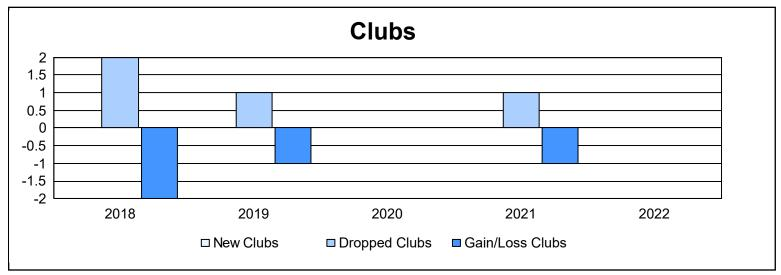
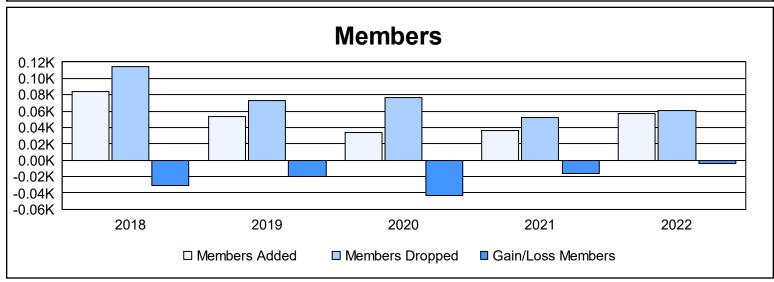
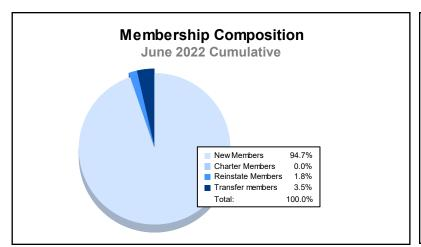
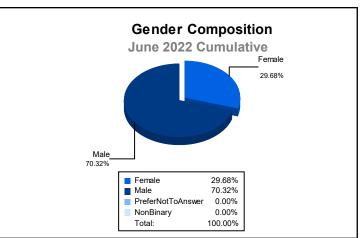
District 38 N As of June 2022 Cumulative

Year	New Clubs	Dropped Clubs	Gain/ Loss Clubs	New Members	Charter Members	Reinstate Members	Transfer Members	Total Member Added	Total Members Dropped	Gain/ Loss Members
2017-2018	0	2	-2	81	0	2	1	84	115	-31
2018-2019	0	1	-1	49	1	1	2	53	73	-20
2019-2020	0	0	0	20	1	0	13	34	77	-43
2020-2021	0	1	-1	30	0	2	4	36	52	-16
2021-2022	0	0	0	54	0	1	2	57	61	-4
Average	0	1	-1	47	0	1	4	53	76	-23









MBR0065 Page 2 of 2 10/11/2022 7:46:51AM